

Rotary actuator with emergency control function for 2- and 3-way ball valves

- Torque 4 Nm
- Nominal voltage AC 230 V
- · Control: Open/close
- LRF230: Deenergised NC LRF230-O: Deenergised NO



Technical data			
Electrical data	Nominal voltage		AC 230 V, 50/60 Hz
	Power supply range		AC 198 264 V
	Power consumption	Spring return	5 W at nominal torque
		Holding position	3 W
		For wire sizing	7 VA
	Connection		Cable 1 m, 2 x 0.75 mm ²
	Parallel connection		Yes (Note performance data for supply!)
Functional data	Torque (nominal torque) Motor		Min. 4 Nm at nominal voltage
		Spring return	Min. 4 Nm
	Direction of rotation	LRF230	Deenergised NC, ball valve closed (A – AB = 0%)
	Mariation	LRF230-O	Deenergised NO, ball valve open (A – AB = 100%)
	Manual override		With hand crank, can be fixed in any position
	Angle of rotation		95°∢
	Running time	Motor	40 75 s (0 4 Nm)
	Noise level	Spring return Motor	~20 s at -20 50 °C / max. 60 s at -30 °C Max. 50 dB (A)
	Noise level	Spring return	~62 dB (A)
	Service life	Opg . o.c	Min. 60'000 emergency settings
Ī	Position indication		Mechanical
Safety	Protection class		II Totally insulated □
	Degree of protection		IP54
	EMC Low voltage directive Mode of operation Rated impulse voltage Control pollution degree Ambient temperature range Media temperature Non-operating temperature Ambient humidity range Maintenance		CE according to 89/336/EEC
			CE according to 2006/95/EC
			Type 1 (to EN 60730-1)
			4 kV (to EN 60730-1)
			3 (to EN 60730-1)
			−30 +50°C
			+5 +100°C (in ball valve)
			−40 +80°C
			95% r.H., non-condensating (to EN 60730-1)
			Maintenance-free
Dimensions / Weight	Dimensions		See «Dimensions» on page 2
· ·	Weight		Approx. 1.4 kg (without ball valve)

Safety notes



- The actuator has been designed for use in stationary heating, ventilation and air conditioning systems and is not allowed to be used outside the specified field of application, especially in aircraft or in any other airborne means of transport.
- · Caution: Power supply voltage!
- It may only be installed by suitably trained personnel.

 All applicable legal or institutional installation regulations must be complied with.
- The device may only be opened at the manufacturer's site. It does not contain any parts that can be replaced or repaired by the user.
- The device contains electrical and electronic components and is not allowed to be disposed
 of as household refuse. All locally valid regulations and requirements must be observed.

Rotary actuator with emergency control function, AC 230 V, 4 Nm $\,$



Product features

Mode of operation The actuator moves the ball valve to its normal working position while tensioning the return

spring at the same time. If the power supply is interrupted, the energy stored in the spring moves

the ball valve back to its safe position.

Simple direct mounting With WLF mounting kit (accessory) simple direct mounting on the ball valve with only one screw.

The mounting position in relation to the ball valve can be selected in $90^{\circ} \triangleleft$ steps.

Manual override The ball valve can be manually operated and fixed in any position using a hand crank. Release

of the locking mechanism can be achieved manually or automatically by applying the supply

voltage.

High functional reliability The actuator is overload-proof, requires no limit switches and automatically stops when the end

stop is reached.

Combination valve actuators Refer to the valve documentation for suitable valves, their permitted media temperatures and

closing pressures.

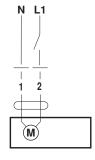
Electrical installation

Wiring diagram

Note

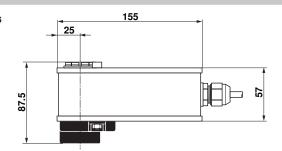
Caution: Power supply voltage!

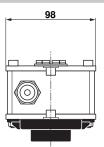
Parallel connection of other actuators possible.
 Note performance data for supply.



Dimensions [mm]

Dimensional diagrams



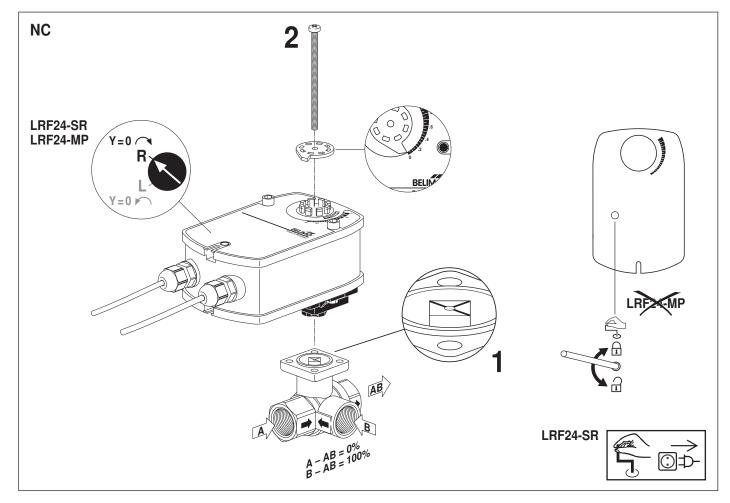


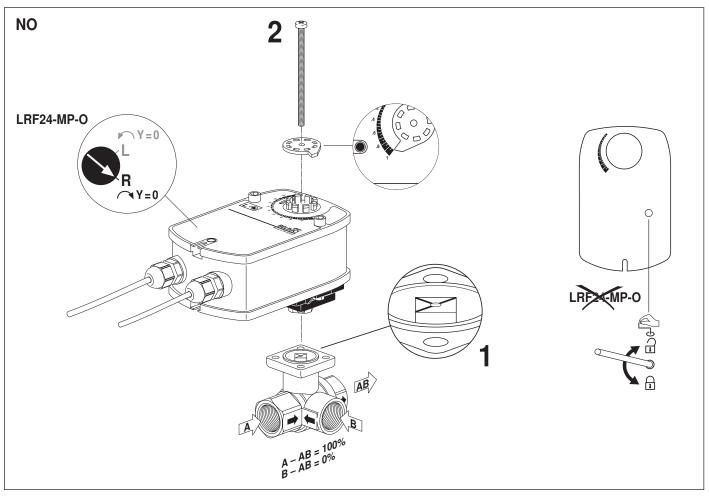
Further documentations

- Complete overview of actuators for water solutions
- Data sheets for ball valves
- Installation instructions for actuators and/or ball valves
- Notes for project planning (hydraulic characteristic curves and circuits, installation regulations, commissioning, maintenance etc.)

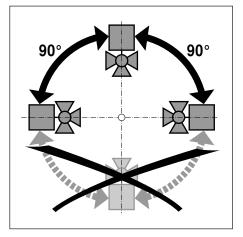


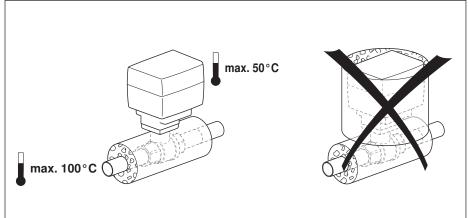
BELIMO



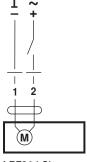




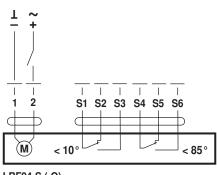




AC 24 V

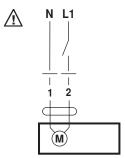




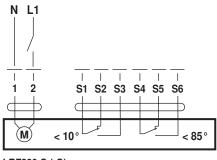


LRF24-S (-O)

AC 230 V



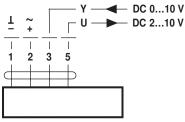
LRF230 (-O)



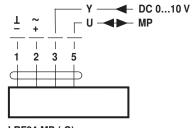
LRF230-S (-O)



AC 24 V / DC 24 V







LRF24-MP (-O)